

## SEPT. 18, 2021


#BatmanDay



dccomics.com/batmanday




































## WORD SEARCH

BATMAN


SEPT. 18, 2021

#BatmanDay


Over the years Batman<sup>™</sup> has faced a lot of enemies and teams up with various allies in Gotham City. See if you can find many of the Super Heroes and Super-Villains Batman has met.

V	G	J	0	Κ	Е	R	С	Ζ	S	F	J	Х	G	F	V	W	Κ
V	В	Ρ	0	I	S	0	Ν	I	V	Υ	Ν	н	Т	J	D	н	R
W	U	J	۷	Y	Ν	D	Y	S	1	0	Е	V	Y	Ρ	Е	S	D
J	Y	Т	W	V	Ρ	Κ	В	Ν	D	Κ	D	L	Ν	J	А	D	Α
U	W	G	J	В	Ρ	W	Н	R	W	С	Ν	U	D	М	D	Ζ	А
Κ	Y	Н	н	А	Е	Х	0	Κ	V	Q	А	L	Н	G	S	Ν	S
G	Κ	Κ	S	Т	Ν	G	V	S	0	В	J	R	Ζ	D	Н	Н	R
U	R	0	н	G	G	Т	D	Н	W	Κ	Y	1	D	G	0	В	0
W	Ρ	Ζ	Μ	T	U	С	0	А	0	0	В	Q	С	D	Т	G	В
К	۷	J	D	R	I	S	L	R	Ν	К	L	А	А	Т	Q	н	1
В	F	L	В	L	Ν	U	L	L	D	Ζ	I	М	Т	G	G	G	Ν
Ζ	А	G	K	Е	Κ	Ρ	М	Е	Е	В	G	J	W	М	Е	U	K
F	Х	Ν	Y	V	Е	Е	А	Υ	R	۷	Ν	А	0	Ζ	А	Κ	С
Т	Ζ	F	Е	С	D	R	Κ	Q	W	0	Ζ	Ρ	М	U	1	Ν	D
Y	А	В	D	G	М	М	Е	U	0	Q	J	Т	А	С	Ρ	R	J
F	Ν	В	W	Е	W	А	R	Ι	М	0	J	G	Ν	W	М	Q	Ν
В	S	F	G	F	D	Ν	Υ	Ν	А	L	F	R	Е	D	U	Ζ	А
L	Х	А	Ρ	Х	М	Ν	J	Ν	Ν	F	С	R	I	K	U	Т	К


BATMAN	HARLEY QUINN	SUPERMAN	
ROBIN	WONDER WOMAN	GORDON	
CATWOMAN	JOKER	POISON IVY	
BATGIRL	PENGUIN	BANE	
ALFRED	DEADSHOT	DOLLMAKER	

















#### **DC Comics Detect the Differences**

Can you detect all the dfferences between the two scenes? There are 5 differences. See if you can find them all.











#### **DC Comics Detect the Differences**

Can you detect all the differences between the two scenes? There are 5 differences. See if you can find them all.











# IMATE CHANGE IN AJAR

III TO DESCRIPTION OF THE OWNER OWNER OF THE OWNER OWNER



#### MATERIALS



**Canning Jar** 

- Tight-Fitting Canning Lid or a Plate
- **Boiling Water**
- Ice



- With the help of an adult, pour about an inch of boiling water into your jar.
- Seal the jar with its lid or place a plate on top of the open jar.
- Place ice on top of the lid or the plate.
- Watch the heat from the water below meet the cold plate above and create condensation that "rains" back down the sides of the jar.





## TORNADO IN A JAR 💐

#### MATERIALS



- Canning Jar with a Tight-Fitting Lid
- 2 Tsp. Dish Soap
- 2 Tsp. Vinegar
- A Few Drops of Food Coloring



Water

UULDI COMPANY AND A DATA

- Fill the jar about 80% full of water.
- Add the dish soap, vinegar, and food color.
- Seal with a tight-fitting lid and swirl gently until combined.
- Next, "swirl" the jar around by the neck using a circular motion.
- Watch a "tornado" appear! Check out that vortex! The centrifugal force!

### FOG RISING FROM AJAR (

#### MATERIALS

- Canning Jar
- Cheesecloth and a Circular Canning Lid/Ring or a Small Strainer
- **Boiling Water**



- Bolling v
- 🁌 lce
- With the help of an adult, fill the jar with boiling water.
- Let sit for a few minutes.
- Have an adult pour all of the water out of the hot jar.
- Add about an inch of boiling water back into the hot jar.
- Place the cloth and circular ring on the top of the jar or place a strainer over the top and top it/fill it with ice.
- Watch a fog begin to form and rise above the jar as the cold air meets the warm air and condenses!